

03

Introduction

04

Features

05

Warranties

06

Aqua Prime 1500 Collection

08

Aqua Prime 1500 Inspiration

17

Aqua Prime 9500 Collection

18

Aqua Prime 9500 Inspiration

28

Maintenance & Care Guidlines

# Introduction

## Flooring that suits your lifestyle

Arc Floors offer a beautiful range of vinyl floors with the timeless warmth of natural oak timber finishes. Our range of colours have been selected to suit both modern homes and commercial applications. Aqua Prime Hybrid Flooring impresses at every glance with our inspiring alternative to wood flooring.

Featuring an embossed matte surface treatment, Aqua Prime Hybrid Flooring has been expertly crafted to provide a hard wearing, non-slip surface. A durable top layer has been designed to withstand areas of high traffic and provide pet-scratch resistance throughout your home. This water-resistant flooring is ideally suited for kitchens, bathrooms and laundries.

Our luxurious, timber-look vinyl flooring with the benefit of durability provides an excellent choice for your home or workplace.

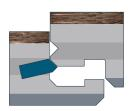
### **Quality Standards**

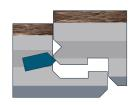
Simple and easy to maintain, Aqua Prime Hybrid Flooring products are designed to fit in with your needs and lifestyle. All Aqua Prime Hybrid Flooring comes with assurances of durability and longevity, offering you value for money and peace of mind.

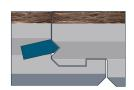
### Välinge Locking System

Aqua Prime Hybrid Flooring utilises a robust locking system that features a glass fibre reinforced tongue on the short side of the plank. When in its final position, this flexible plastic tongue is pushed into a tongue-groove, where the locking tongue snaps into a wedge groove. This unique locking design offers exceptional functionality during climate fluctuations and when pressure is applied to the floor.










# **Features**



	Design Edge	Description
ĺ	Micro Bevel	The design of Aqua Prime Hybrid Flooring features a small v-shaped edge between each plank. This design feature makes our product appear more like traditional flooring edges.



Finish	Description					
Matte	To create a more authentic look that is similar to real timber, our Aqua Prime planks feature a matte finish.					
Embossed	The embossed finish of our Aqua Prime Hybrid Flooring provides a texture that follows the grain look of timber. This also provides extra grip to prevent slipping.					
Wear Layer	A 0.5mm wear layer gives your Aqua prime floors protection from everyday wear and tear.					



Feature	Description
Wet Areas	Unlike many other flooring options, Aqua Prime Hybrid Flooring can be cleaned with a generous amount of water when mopping. This makes it perfect for kitchens, bathrooms and laundries.
Vertical & Horizontal Use	Planks can be utilised for vertical wall applications as well as traditional horizontal use on floors, much like wooden boards.
Low Maintenance	Our Aqua Prime Hybrid Floorin is easy to clean with a vacuum and/or a wet mop.  Marks can be removed with a soft damp cloth.



EASY TO MAINTAIN





RESISTANT



ANTI-BACTERIAL

















# Warranties

We are so confident about the high durability of Arc Floors products, we guarantee our vinyl floors for 20 years in residential environments. For our commercial customers we offer warranties of 5 years for our Aqua Prime Collection.





**Arc Floors** 20 Year Residential Warranty

5 Year Commercial Warranty









These warranties are in addition to any rights consumers may have under Australian consumer laws.

Terms and conditions apply.

Arc Floors reserves the right to change the specifications of or delete colours in this product range without notice.

Product images in the brochure should only be used as a guide or point of reference. Actual samples should be inspected in person to confirm texture and colour before making a purchase decision.

Colour appearance can vary depending upon the type of light under which a sample is viewed and light sources where the flooring is installed.

# **Aqua Prime 1500 Collection**



Coastal Blackbutt - 1463



Carbon Oak - 1469



Grey Shadow Oak - 1468



Natural Blackbutt - 1466



Natural Oak -1462



Natural Spottedgum -1464



Smoked Oak - 1461



White Rustic Oak -1467



Warm Spottedgum -1465

NAME	SIZE	UNDERLAY THICKNESS	SURFACE	CONTENT	WEAR LAYER THICKNESS
Coastal Blackbutt - 1463	1524(L) X 180 (W) X 7(T) MM	1.5 MM	UV Protectino	6 Planks/Box , 1.646m <sup>2</sup> /Box	0.5 MM
Carbon Oak - 1469	1524(L) X 230 (W) X 7(T) MM	1.5 MM	UV Protectino	6 Planks/Box , 2.103m <sup>2</sup> /Box	0.5 MM
Grey Shadow Oak - 1468	1524(L) X 230 (W) X 7(T) MM	1.5 MM	UV Protectino	6 Planks/Box , 2.103m <sup>2</sup> /Box	0.5 MM
Natural Blackbutt - 1466	1524(L) X 180 (W) X 7(T) MM	1.5 MM	UV Protectino	6 Planks/Box , 1.646m²/Box	0.5 MM
Natural Oak -1462	1524(L) X 230 (W) X 7(T) MM	1.5 MM	UV Protectino	6 Planks/Box , 2.103m <sup>2</sup> /Box	0.5 MM
Natural Spottedgum -1464	1524(L) X 180 (W) X 7(T) MM	1.5 MM	UV Protectino	6 Planks/Box , 1.646m²/Box	0.5 MM
Smoked Oak - 1461	1524(L) X 230 (W) X 7(T) MM	1.5 MM	UV Protectino	6 Planks/Box , 2.103m <sup>2</sup> /Box	0.5 MM
White Rustic Oak -1467	1524(L) X 230 (W) X 7(T) MM	1.5 MM	UV Protectino	6 Planks/Box , 2.103m <sup>2</sup> /Box	0.5 MM
Warm Spottedgum -1465	1524(L) X 180 (W) X 7(T) MM	1.5 MM	UV Protectino	6 Planks/Box , 1.646m²/Box	0.5 MM

# **Aqua Prime 1500 Collection**



Blonde warm oak - 7110



Grey Country Oak - 7114



Harmony Natural Oak - 7111



Moody Oak - 7112



Pale Silver Oak

NAME	SIZE	UNDERLAY THICKNESS	SURFACE	CONTENT	WEAR LAYER THICKNESS
Blonde warm oak - 7110	1524(L) X 230 (W) X 7(T) MM	1.5 MM	UV Protectino	6 Planks/Box , 2.1m <sup>2</sup> /Box	0.5 MM
Grey Country Oak - 7114	1524(L) X 230 (W) X 7(T) MM	1.5 MM	UV Protectino	6 Planks/Box , 2.1m <sup>2</sup> /Box	0.5 MM
Harmony Natural Oak - 7111	1524(L) X 230 (W) X 7(T) MM	1.5 MM	UV Protectino	6 Planks/Box , 2.1m <sup>2</sup> /Box	0.5 MM
Moody Oak - 7112	1524(L) X 180 (W) X 7(T) MM	1.5 MM	UV Protectino	6 Planks/Box , 2.1m <sup>2</sup> /Box	0.5 MM
Pale Silver Oak	1524(L) X 230 (W) X 7(T) MM	1.5 MM	UV Protectino	6 Planks/Box , 2.1m <sup>2</sup> /Box	0.5 MM



















# **Aqua Prime 9500 Collection**



Natural Blackbutt - 4102



Sandy Oak - 4103



Bleached Washed Oak - 4104



Grey Royal Oak - 4105



Mountain Royal Oak - 4107




Mountain Rustic Oak - 4109



Blonde Royal Oak - 4111



Maize Natural Oak - 4112



Royal Harmony Oak - 4116



NSW Spotted Gum - 4111

COLLECTION NAME	SIZE	CLICK SYSTEM	SURFACE	CONTENT	WEAR LAYER THICKNESS
Aqua Prime 955	1800(L) X 228(W) X 9.5(T) MM	Valinge 2G click 4 sides	UV Protectino	4 Pcs/box ; 1.6416m <sup>2</sup> /box	0.5mm + 2mm EVA pad

# Aqua Prime 9500 Inspiration

Natural Blackbutt - 4102



















# **MAINTENANCE & CARE GUIDELINES**

Whilst Hybrid floors are 100% waterproof it remains important to care for them as you would any quality flooring surface.

Proper maintenance is necessary and a vital requirement to maximise the performance and enjoyment of your flooring investment. A well-maintained floor will provide many years of service life and will add to the overall warmth and charm that Hybrid flooring can provide.

If you follow these industries acknowledged guidelines the task of maintaining your flooring will become a regular function in the overall upkeep of the property. If you're unsure regarding any of these steps please consult with your flooring retailer to assist with your inquiry

# General maintenance; how to care for your Hybrid pre-finished floor.

- Sun Blinds or similar must be used for window & door openings exposed to heat and high UV exposure; this will assist in reducing the harmful effects sun damage can have on your Hybrid floor.
- Sweep floor regularly with an electrostatic broom, soft bristled broom, or wood floor mop.
- Dust and or clean with a soft bristled vacuum head. Ensure vacuum head is non-abrasive with no metal contact points.
- Remove spills promptly with an absorbent cloth or similar
- For new installations avoid placing rugs or mats on the floor surface for at least 2 months. This should enable a more even UV exposure to natural and internal lighting. Avoid animal rugs unless you determine the backing is PH neutral or place carpet / rug lining under to avoid bleaching the floor surface.
- Place mats at exterior and interior doors to trap sand and grit from incoming traffic and for drying feet if pool activity is nearby.
- Where possible periodically relocate rugs or large items to allow natural aging of the floor surface area. For new floors please refer rugand mat details noted above.
- To avoid scuffing, adhere / stick soft pads to the base of all furnishings in contact with the floor.
- When moving heavy furniture or appliances always pick it up rather than sliding it across the floor.
- Keep pets' claws properly trimmed to avoid excess scratches and gouges.
- If necessary, clean with a well rung out mop with warm water and a PH neutral floor cleaner. We strongly recommend BONA or LOBA Vinyl floor care solutions; these are available from reputable flooring retailers. Consult instructions before use. Do not use supermark floor or general cleaning solutions as they are likely to be concentrated and if used incorrectly will damage the surface coating

### Prevention maintenance.

- Sun Blinds or window coverings are required to reduce excessive heat and UV exposure.
- Do not steam mop or excessively wet mop floor surface area after installation. Too much water may allow seepage through the click profile and will create a moist environment under the floor planks.
- Do not use waxes or common household supermarket cleaners or detergents on the floor. These types of cleaning solutions are very abrasive. Long term use will dull the sheen level of the coating.
- Chairs with roller wheels must be placed on protective mats to protect the surface coating.
- Do not let sand, dirt or grit build up on the floor surface.
- Avoid walking in narrow point or stiletto heel shoes as they may damage the surface of your floor.
- Do not use masking or other types of adhesive tapes on the surface coating, removal at a later stage may result in coatin damage.
- Do not roll or slide heavy furniture or appliances across flooring without surface protection or lift trolley.
- Place drip pans or protective matting under pot plants and animal feeding or bedding areas to avoid moisture ingress and mold.
- Importantly, make sure there is a minimum humidity of 35%- 50% in the room. Constant site variations above or below these limits may require the use of a humidifier. Good airflow and ventilation is required to avoid heat and cooling extremes. Long-term exposure may result in changes to the flooring surface. To resolve site specific circumstances please consult with your flooring installer or retailer for advice.

**Disclaimer**: we have used its reasonable endeavors to ensure the accuracy and reliability of the information contained herein and, to the extent permitted by law, will not be liable for any inaccuracies, omissions or errors in this information nor for any actions taken in reliance on this information. Products must be installed in accordance with relevant installation recommend tions and industry best practices.